HELLO A·N·D· Coelcome

### **Sec 1 Parents Engagement Session**

**15 January 2022** 9am to 10.30am



# Introduction



# Presenters for Today

Mr Leonard Koh (Principal)

Mr Pan Jingliu (Year Head / Lower Sec)

Mr Louis Ho (HOD / PE and CCA)

Mr Low Young Kwang (SH / ICT)



# Agenda

0900h Introduction

0905h Principal's Welcome

0930h

1000h

1030h

Form Teachers School Routines

Academic Matters

**Beyond Academic Learning** 

Partnership with Parents

0950h Co-Curricular Activities (CCA)

Personalised Digital Learning Programme (PDLP) Q&A (optional)



# Principal's Welcome



## **Core Values**

Respect Responsibility Resilience

### Mission

Shaping Character Kindling Passion Stretching Minds

-----

A Community of Global Citizens and Learners for Life

----

Vision

### **Key Success Factors**





## **School – Parents Partnership**

- Supporting school's programme
- Playing an active role in family education
- Reinforcing children's attendance
- Observing children's behaviour
- Consistent messaging (non conflicting)
- Close communications with school
- Sharing success stories with other parents



### UNDERSTANDING OUR CHILDREN

- Adolescence
  - Hormonal changes due to puberty
  - Behavioural changes
    - Mood swings / Stress
    - Change in attitude
    - Peer influence / Peer pressure
    - Need for social identity
    - Desire for independence
    - Obsession with physical appearance





## UNDERSTANDING OUR CHILDREN

### Adaptation

- New classmates, teachers & environment
- Seniors in Pri School ightarrow Juniors in Sec School
- Increase in number of subjects
- No 'automatic' promotion
- Compulsory CCA and VIA Projects
- Longer school hours
- Longer traveling time (sometimes)
- Higher expectation to be independent
- Less hand-holding / spoon-feeding





## What Can We Do?

### Seek to Understand

- Express our understanding
- Create more channels for communication

### Respect

- Refrain from "talking down" to them
- Hear them out
- Give them choices
- Allow time and space for growth





### What Can We Do?

### Stay Firm

• Continue to teach them right vs wrong



RIGHT

VRO

- Establish clear consequences for unacceptable behaviour
- Censure wrong behaviour, not the person
- Give reason(s) for recommending certain behaviour / decision made
- Reinforce acceptable behaviour with recognition and praises



### What Can We Do?

### Encourage

- Forgive and forget do not bear grudges
- Refrain from comparing child with others
- Offer sincere encouragement
- Praise effort, not the performance outcome
- Be patient; Do not give up!





### School – Parents Partnership

Together, we can succeed!



# **School Routines**



## **Overview of School Timings for Students**

| Monday   | Tues | sday                       | Wednesda   | y Thursday  | Friday  |
|--|------|----------------------------|--|---|---|
| <ul> <li>Wear SKSS tie</li> <li>English reading</li> <li>School Song</li> <li>School Pride and</li> </ul>  |      | glish<br>ading             | <ul> <li>Mother<br/>Tongue<br/>Language<br/>reading</li> </ul> | <ul> <li>Late-reporting</li> <li>English reading</li> </ul>         | <ul> <li>Wear SKSS<br/>polo T-shirt</li> <li>English<br/>reading</li> </ul> |
| Recognition Day  |      | 7.25 am (8.35 am)          |  | Report directly to classrooms                                       |   |
| Students who are <b>late</b> for school will<br>have to <b>stay back for VITAS</b> (Values<br>Inculcation Time After School) on the<br>very same day from 2.30pm to 3.30pm |      | 7 20 am (8 /0 am)          |  | Flag-Raising Ceremony [LATE]  |   |
|  |      | n <b>7.35 am (8.45 am)</b> |  | Visual Screening + Temperature Taking<br>Morning Reading + SKY Chat |   |
| SENG KANG  |      | <b>8.00</b> a              | m (9.00 am)  | First period lesson star  | rts   |

## **Break Times**

### Recess

• 9am to 9.30am everyday (except Thur 10am to 10.30am)

### Daily Snack Break

- 12.20pm to 12.30pm from Mon to Thur
- Allow students to refuel and take a break from lessons
- Reminder given to students healthy, dry snacks (e.g., buns, biscuits, fruits, sandwiches), brought from home or bought during recess, avoid sweet drinks



## **Attendance and Punctuality**

- Absence from school: **MC** / official document
  - $\rightarrow$  submit to Form Teacher(s) upon return to school
- Absence with valid reason (private): official document / Parent's Letter
   max of 4 letters per semaster
  - $\rightarrow$  max of 4 letters per semester
- To leave school during curriculum hours

   → Principal/Vice-Principal approval + accompanied by
   parent/guardian

## Safe Management Measures









- Severe or at-risk: Doctor will refer you to MOH for recovery procedure
- isolation order will be:
- 10 days, if vaccinated
- 14 days, if unvaccinated/
- partially vaccinated



First 72 hours

Isolate at home

No need for MC

if no symptoms

Thereafter,

End isolation

If symptoms

when negative

[e.g. fever, cough]

worsen, see

take ART.

to have mild symptoms, and test positive

**Identified** by

MOH as close On Day 1,

take ART and

contact of an infected person

upload results at go.gov.sg/agsubmit Continue to take ART.

> Go out only if negative If negative after Day 7, no further

#### test needed If ART is positive. see 2

- Wear a mask <u>at all times</u> (bring a spare)
- Bring the issued **thermometer** everyday (bring a spare)
- Bring along **TT Tokens** / Switch on **TT App**
- **Fixed** seating
  - Personal hygiene  $\rightarrow$  frequent handwashing + wipe **down** routines
  - Please do not come to school if you are unwell (e.g., fever, flu-like symptoms)  $\rightarrow$  inform your Form Teachers and see a doctor



## Personal Mobile Phones in School

- Mobile phones switched off / silent mode + out of sight during curriculum time, unless otherwise instructed by teachers
- Only within handphone zones (Canteen, Front Porch and area outside General Office) and should not disturb ongoing lesson/programme/activity
- Consequences: CONFISCATED + return to parent/guardian <u>in-</u> person only after <u>2 weeks</u>

# **Academic Matters**



## Sec 1 Promotion Criteria

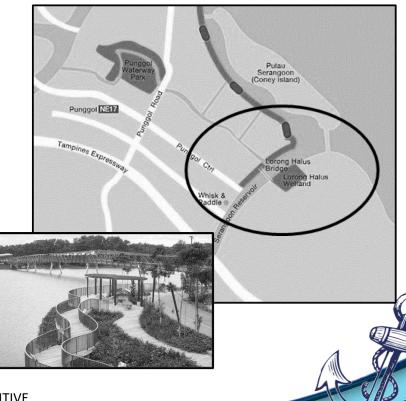
| Stream                | Criteria for Promotion  | Pass  | Fail                  |
|-----------------------|---|---|-----------------------|
| Express               | Pass EL and a pass in overall percentage of all subjects combined | Promote to 2 Exp  | Transferred to 2 N(A) |
| Normal<br>(Academic)  | Pass in<br>1. EL and 2 other subjects<br>OR<br>2. 4 subjects      | <ul> <li>Promote to 2 N(A)</li> <li>Lateral transfer to 2 Exp if student scores 70% or<br/>higher in the overall percentage of all subjects<br/>combined and deemed able to cope with the<br/>Express Course</li> </ul> | Retained in 1 N(A)    |
| Normal<br>(Technical) | Pass in 2 subjects, one of which should be EL or Math             | <ul> <li>Promote to 2 N(T)</li> <li>Lateral transfer to 2 N(A) if student scores 70% or<br/>higher in the average for all subjects and deemed<br/>able to cope with the N(A) Course</li> </ul>                          | Retained in 1 N(T)    |

Please see pages 40 and 41 of Student Handbook



## Learning Journeys

- Pending COVID-19 restrictions
- Learning Journeys planned
  - Water Resources Fieldwork (a collaboration between the Humanities Department (Geography) and National & International Education Committee)
- Term 1 Week 10 and Term 2 Week 1
- Afternoon between 2.30pm and 5pm
- Classes will be rostered to attend





#### **RESTRICTED / NON-SENSITIVE**

## HBL for 2022

| Level           | HBL Day 1   | HBL Day 2   | HBL Day 3   | HBL Day 4   |
|-----------------|-------------|-------------|-------------|-------------|
| Secondary 1 – 5 | Fri, 14 Jan | Thu, 27 Jan | Wed, 09 Feb | Thu, 24 Feb |
| Level           | HBL Day 5   | HBL Day 6   | HBL Day 7   | HBL Day 8   |
| Secondary 1 – 5 | Fri, 11 Mar | Mon, 28 Mar | Tue, 12 Apr | Wed, 27 Apr |
| Level           | HBL Day 9   | HBL Day 10  | HBL Day 11  | HBL Day 12  |
| Secondary 1 – 3 | Thu, 07 Jul | Fri, 22 Jul | Wed, 03 Aug | Tue, 16 Aug |

Sent via PG and also found here: https://sites.google.com/moe.edu.sg/skss-student-ict/hbl



## Personalised Digital Learning Programme (PDLP)

Stay tuned to today's session!



# **Beyond Academic Learning**



## **Co-Curricular Activities**

Stay tuned to today's session!

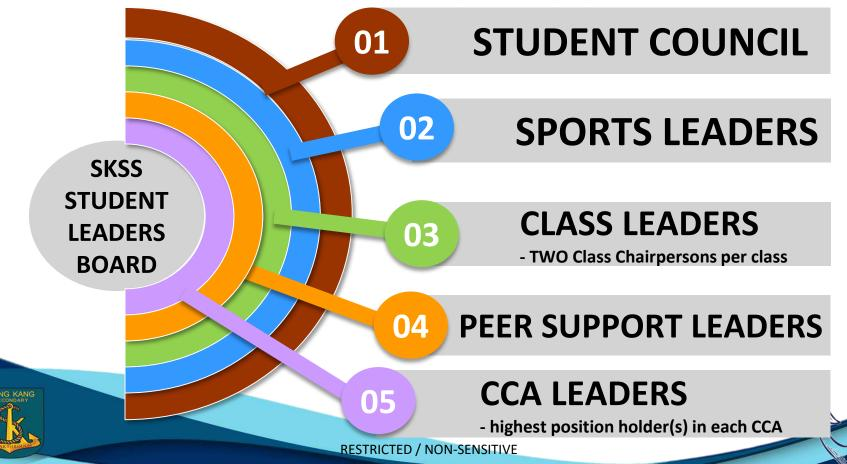


## **Upcoming Events**

| Programme                                      | Date           |
|--|----------------|
| Ponggal Festival                               | 18 Jan         |
| Chinese New Year Celebration                   | 31 Jan         |
| Sec 1 Mother Tongue Fortnight                  | 28 Feb – 4 Mar |
| Parent-Teacher Meeting (for selected students) | 11 Mar         |
| Sec 1 Level Camp - no overnight stay           | 23 – 25 Mar    |



## **Student Leadership Opportunities**



## Support for Students

| Mdm Idah Bte<br>Kasmin<br>AED Counselling | Mr Seah Wei Liang<br>AED Learning and<br>Behavioural<br>Support | Ms Angeline How<br>Student Welfare<br>Officer | Ms Pan Miao Hua<br>Education & Career<br>Guidance<br>Counsellor | Ms Alyaa<br>School Health<br>Advisor |
|---|---|---|---|--------------------------------------|
|---|---|---|---|--------------------------------------|



# **Partnership with Parents**



## SKSS Parents Support Group



https://go.gov.sg/sksspsg





MINISTRY OF SOCIAL AND FAMILY

Want to learn how to support your child transit from P6 to Sec 1? Want to learn effective ways to manage your Sec 1 teen's behaviour? Positive Parenting Program Want to lay down the foundation for strong parent-teen relationship?







### Why Do Parents Attend Triple P Seminars?

- Triple P seminars are short term support for parents who are mostly doing well but have a few concerns with their child's behaviour or development.
- MSF certified speakers who are well-versed in Triple P will deliver an interactive experience to better engage the parents.



### Fully subsidized by MSF

- Complimentary tip-sheets of each seminar will be given to all who attend.
  - Topics:
    - Raising responsible teenagers
    - Raising confident competent teenagers
    - Getting teenagers connected
  - Stay tuned for 2<sup>nd</sup> run dates
     → posted on PG to parents







### **TRIPLE P** *Positive Parenting Programme* Level 3 Consultation Sessions



#### What is Triple P?

The Positive Parenting Programme (Triple P) is a parenting and family support strategy designed to prevent behavioural and emotional problems in children.

Triple P Consultation Sessions are for parents who are facing difficult parenting issues on a regular basis and require one-on-one help or coaching.

#### What does it offer?

Simple and practical strategies to help you confidently manage your children's behaviour, prevent problems developing and build strong, healthy relationships.

#### How is it delivered?

Triple P Consultation Sessions consist of 4 one-to-one consultation sessions (30 – 45 min per session) to help parents manage one or two specific behaviour problems that are a current concern.

### Write to pan\_jingliu@moe.edu.sg



# **Co-Curricular Activities CCA**



# **10** most common questions asked by Parents (& Students)



### 1.What is LEAPS 2.0?



### A Student-Centric, Values-Driven Education

A Broad and Deep Foundation for a Lifelong Journey

### Recognition System for Co-Curricular Attainment

Schoo

### **LEAPS 2.0**



### A Student-Centric, Values-Driven Education

A Broad and Deep Foundation for a Lifelong Journey

### LEADERSHIP, ENRICHMENT, ACHIEVEMENT, PARTICIPATION & SERVICE

Recognition System for Co-Curricular Attainment



### **RECOGNITION OF CO-CURRICULAR EXPERIENCE**

| Attainment Level | <b>Bonus Points</b> |
|------------------|---------------------|
| Excellence       | 2                   |
| Good             | 1                   |
| Fair             | 0                   |



### 2. How do we get the 2 points (Excellence) in LEAPS 2.0?



### SKSS CCA Performance Management Framework

A healthy & Active Individual, A Confidence & Competent Leader A Gracious & Cultured Citizen , A Critical and Inventive Thinker



### **CCA Performance Management Framework**

**Excellence** in Character Development (Distinction in LEAPS 2.0)

| Levels                 | Leadership   | Achievement  | Participation                                | Service   |
|------------------------|--|--|--|---|
| Lower Sec              | Holding a position of<br>Lower Sec CCA<br>Committee or Class<br>Chairperson. | Represent school in<br>at least <u>1</u> Inter-<br>School<br>Competitions. | 75% & above<br>CCA attendance<br>for 2 years | Participated<br>in all<br>class/cca<br>VIA projects |
| Upper Sec              | Upper Sec CCA<br>Committee, Peer<br>Support, Sports<br>Leaders or Student    | Represent school in<br>at least <u>1</u> Inter-<br>School<br>Competitions. | 75% & above<br>CCA attendance<br>for 2 years | Participated<br>in all<br>class/cca<br>VIA projects |
|                        | Council.   | (znu competition)  |  |   |
| SENG KANG<br>SECONDARY | Distinction in LEAPS 2.0<br>(2 Points)                                       |  | Pass in LEAPS 2.0<br>(1 Point)               |   |

### For more information on LEAPS 2.0, click here (MOE).

### LEAPS 2.0

Learn how LEAPS 2.0 framework encourage secondary school students' holistic development in life skills, competencies and values.

#### LEAPS 2.0 for secondary school students

To provide students with a holistic and well-rounded experience in the co-curriculum, we have introduced the LEAPS 2.0 framework in secondary schools since 2014. LEAPS 2.0 aims to schools to better align their co-curriculum to encourage students' holistic development in life skills, competencies and values.

LEAPS 2.0 has 4 domains as follow:

- Participation
- Service
- Leadership
- Achievement

### 3. Is CCA compulsory?

**Ans:** Yes. Poor CCA attendance will affect Conduct Grade. Disciplinary actions will be taken for absence without valid reasons.

(Below 75% CCA attendance = Fair Conduct Grade)

### 4. How do the school prepare my child for their CCA selection?

Ans: Sec 1 CCA Experience (CCA Trials - 2 Days + CCA Tryouts - 3 Days)

Go to <u>https://go.gov.sg/skssccaexperience</u> for more details.





### **CCA Experience** @ SKSS

For Sec 1 (2022 Cohort), kindly complete the CCA Survey Form once you have your class. The purpose of the CCA Survey Form is to better understand your interests and talents.

(Only complete this if you have your class) - https://go.gov.sg/sec1ccasurveyskss

Deadline: 3 January 2022, 3pm.

Source: https://go.gov.sg/skssccaexperience

#### **Online CCA Experience**

Click below to find more about the various CCA in SKSS. The video was produced as part of the CCA's Appreciation for the graduating students and in recognition for their outstanding contribution to the school.

2020 CCA Appreciation & Awards video

#### **Uniformed Group CCA**

Uniformed Group CCA 2019-2020

Girl Guides

Red Cross

NCC

NPCC

#### Performing Arts Group CCA

Performing Arts Group CCA 2019-2020

#### Source: https://go.gov.sg/skssccaexperience

Band

### CCA TRIALS / TRY OUTS (5-6 Jan 2022)





Cannos

PAG CCA CHOIR CONCERT BAND DANCE DRAMA GUZHENG SPORTS CCA BADMINTON BASKETBALL FOOTBALL (B) HOCKEY NETBALL (G)

### CCA TRIALS / TRY-OUTS (5-6 Jan 2022)



#### **UG CCA, ART CLUB, MEDIA CLUB - CCA LEADERS DIALOGUE** NPCC, NCC, RED CROSS, GIRL GUIDES





**RESTRICTED / NON-SENSITIVE** 

### **SEC 1 CCA EXPERIENCE**

### Dream. Discover. Develop

### **Learners for Life**

### "Growth Mindset and Positive Learning Attitude"



### 5. Can my child choose to have participate in 2 CCA?


### Ans: Strongly discouraged. Balanced Lifestyle



# 6. How does the school allocate a child in the CCA?



### **Allocation / Selection Guidelines** for CCA **Online CCA Survey Form**



### 7. How does the CCA select the student?

### Ans: Performance (Skills) + Potential (Attitude / Effort)



# 8. Why can't I get into a Sports CCA?



#### Ans:

### For more popular CCA, allocation will be based on performance & potential at the trials and tryouts.

Limiting the numbers for each CCA is also to ensure that <u>quality of CCA experience</u> for our students is <u>optimised</u> based on available resources.



# 9. Which are the more popular CCA in SKSS?

### Ans: All Sports CCA, Dance CCA, Media Club & Art Club. (Based on 3 year trend)



### **Additional Note (For CCA Selection):**

In order for your child to make a more informed choice, students can refer to their email, class notice board for the list of students shortlisted for CCA.

The list of students shortlisted for CCA is only for Sports CCA, Performing Arts Group CCA, Art Club and Media Club.



### 10. I heard UG CCA is all about marching & the best CCA are our Sports CCA.

Ans: Apart from marching, wide variety of skills, leadership opportunities, enrichment activities of diverse interest



### Latest Update - Sec 1 CCA Experience

15 January 2022



### 11. Can i choose that CCA even though my child is not shortlisted for that particular CCA?

Ans: Yes. But the chance of being allocated to that CCA is low. Parents are strongly encouraged to guide their child to choose their CCA wisely and prepare for the possibility that their child might be allocated to another CCA other than their 1st or 2nd choice.



# 12. My child is in Category A for a CCA based on the shortlist. What happens if my child decides not to choose that CCA?

Ans: Depending on the popularity of that CCA, we will allocate the child to the next available CCA, while taking into consideration his/her preferences and choices.

# 13. What happens if my child is not allocated any CCA of his choice? Will the school randomly allocate him a CCA?

Ans: It is very rare for a child not to be allocated based on the 6 choices. In the event that happens, we will assign him/her to a CCA that best fits his/her general interest

### 14. When will the results of CCA allocation be out?

Date: 24 January Appeal Period: 24-26 January 1st Day of CCA: 9 Feb, Wednesday



### Check out the CCA videos at https://go.gov.sg/skssccaexperience



### An active & vibrant CCA Culture



### An Active & Vibrant CCA Experience

## More than 9 out of 10 attend CCA regularly



### An Active & Vibrant CCA Experience

# **9.5** out of **10** Sec 4/5 with Pass in LEAPS 2.0 (1 Point)



### An Active & Vibrant CCA Experience

### 8 out of 10 Sec 4/5 attained Excellence (Grade) LEAPS 2.0 (2 Points)



### An Active & Vibrant CCA

### <u>Evnerience</u>



4 out of 6 Teams - Top 4 in NSG (Hockey & Football)



4 out of 4 = Gold Unit Awards



**5 out of 5 - Certification of Distinction (SYF)** 



16 Video Productions in 2019

**RESTRICTED / NON-SENSITIVE** 

## **Key References**

### Sec 1 CCA Experience https://go.gov.sg/skssccaexperience

## <u>LEAPS 2.0 (MOE)</u>

### https://www.moe.gov.sg/programmes/cca/leaps2-0



# Personalised Digital Learning Programme



# Personal Learning Device (PLD) Initiative

**Briefing for Parents** 

A PRESENTATION BY MINISTRY OF EDUCATION, SINGAPORE

## The National Digital Literacy Programme and the PLD Initiative

An Overview

**OVERVIEW OF NDLP AND PLD INITIATIVE** 

## The National Digital Literacy Programme (NDLP)

- The NDLP was launched in March 2020 to make digital learning inclusive by equipping students with the digital skills to be futureready.
- 2. Under the NDLP, every secondary school student will **own a schoolprescribed Personal Learning Device (PLD)**. Students may use funds from their Edusave Account to pay for the PLD.

#### **OVERVIEW OF NDLP AND PLD INITIATIVE**

# Intended Outcomes of the PLD Initiative

#### The use of the PLD for teaching and learning aims to:



Support the Development of Digital Literacy



Support Self-Directed and Collaborative Learning




Enhance Teaching and Learning

#### **LEARNING WITH A PLD**

# How will your child/ward use the PLD?

At Seng Kang Secondary School, your child/ward will be using the PLDs for...





Supporting Students in the Safe and Effective Use of the Devices

# Supporting Students in the Safe and Effective Use of the Devices

Measures in place to enable a safer digital environment for learning with the use of PLDs

- Classroom management and routines
- •Educating students on Cyber Wellness
- Partnering parents/guardians to ensure that students are well-supported in their use of technology for learning
- Device Management Application (DMA)

#### SAFE AND EFFECTIVE USE OF DEVICES

## Classroom Management



## Routines



#### for the use of PLD

#### Alert in Safeguarding your PLD

Secure your PLD in the lockers when not in use
Ensure that your PLD is password secure

#### Note down important information

Note down your username and passwords for your PLD and the various applications (iCON, SLS, MIMS)

#### Charge your PLD fully

Ensure your PLD are fully charged at the start of every day

#### Handle your PLD with care

- Do not consume food and drinks near your PLD - Hold your PLD by the base

#### On-task at all times

Only use apps that are required for learning
 Screen in 'fist-close' position when the teacher is talking

#### **Report** issues

Report any technical issues to the ICT Helpdesk and cases of cyberbullying using the QR code below

> QR code for SKY Eyes (Bullying report)



## **Cyber Wellness Education**

#### **Educating students on Cyber Wellness**

MOE has made significant changes to the Character and Citizenship Education. Cyber Wellness lessons will feature significantly in the CCE2021 lessons.

Topics covered in the Cyber Wellness lessons include:

Cyber Use

Cyber Identity

Cyber Relationships

Cyber Citizenship

Cyber Ethics

## **Cyber Wellness Education**

students learn to be **respectful**, **safe**, **and responsible users of technology** while having the moral courage to stand up for their peers.



## Parents'/Guardians' Role

Partner parents/guardians to ensure that students are well supported in their use of technology for learning.

As parents/guardians, you can help in the following ways:

- Model good digital habits
- Have conversations about safe and responsible use of technology.
- Set ground rules for internet/device usage.
- Guide your child/ward to use productivity tools using his/her PLD, to organise information and simplify tasks for efficiency.

Role of the DMA in Providing a Safer Digital Environment for Learning

## **Device Management Application Installation**

Your child's/ward's PLD will be installed with a Device Management Application (DMA) to provide a safer digital environment for learning.

Installation of the DMA will be performed after the collection of the device. Students will be guided on the installation.

This applies to both devices purchased through the school and pre-existing student-owned devices.

The DMA will be **funded by MOE** and will be **uninstalled** from the device **when your child/ward graduates/leaves the school**.

#### PROVIDING A SAFER DIGITAL ENVIRONMENT FOR LEARNING

## In-School DMA Settings (Default)

Schools will determine DMA settings for **in-school use**. As a default, these settings will continue to be in place after school as well:

MOE and the school will set the level of web content filtering, including filtering out objectionable content or content that may not be conducive to teaching and learning (e.g. social media, pornography, gambling, or websites containing extremist content)

Students will be able to use the device from 6 a.m. to 10 p.m. daily

The school will determine the apps and programs to be installed to support teaching and learning

## Providing Parents/Guardians with Greater Choice for After-School PLD Use

The school will provide parents/guardians with more information on exercising the options.

| Default  | Option A   | Option B  |
|--|--|---|
| In-school DMA settings will<br>continue after school<br>hours  | Parents/Guardians can<br>modify the DMA settings<br>after school hours   | Parents/Guardians can<br>choose to disable DMA after<br>school hours  |
| For parents/guardians who<br>want their child's/ward's use<br>of the devices to be<br>restricted only to teaching<br>and learning, and prefer to<br>leave it to the school to<br>decide on DMA settings after<br>school hours. | For parents/guardians who<br>want more leeway over the<br>use of the device, and prefer<br>to take charge of the level of<br>restrictions for their<br>child's/ward's use of the<br>device after school hours. | For parents/guardians who<br>do not want their<br>child's/ward's use of the<br>device to be regulated by<br>DMA after school. |

- Having default school settings continue after school hours is the best option for parents/guardians who prefer not to, or do not feel ready to manage their child's/ward's device use on their own.
- Parents/guardians can request to change their choice of DMA settings at any time.

#### **PROVIDING A SAFER DIGITAL ENVIRONMENT FOR LEARNING**

### Providing Parents/Guardians with Greater Choice for After-School PLD Use

|  | Default                    | Option A   | Option B                    |
|--|----------------------------|--|-----------------------------|
| Protecting students  | MOE/school sets            | Parents/Guardians  | No content filtering        |
| from objectionable   | level of web content       | can apply additional   |                             |
| content  | filtering                  | content filtering  |                             |
| Reduce distractions  | Parents/Guardians          | Parents/Guardians and  | er school hours, but        |
| from learning  | and students <u>unable</u> | install applications afte  |                             |
| through control of   | to install additional      | these applications are   |                             |
| applications   | applications               | hours  |                             |
| Limit screen timestudents are able to<br>use the device online<br>till 10pm daily. |                            | Parents/Guardians<br>can modify the<br>amount of screen<br>time* | No control over screen time |

\*Screen time limits set by the school will override parents'/guardians' settings during school hours.

## Providing Parents/Guardians with Greater Choice for After-School PLD Use

|                                       | Default   | Option A | Option B   |
|---------------------------------------|---|----------|--|
| Parent/guardian<br>account            | Provided to allow monitoring of PLD activities after school hours |          | Not provided   |
| Monitor students'<br>cyber activities | Parents/Guardians can<br>child's/ward's browser<br>hours          | •        | Parents/Guardians<br>will <u>not</u> be able to<br>monitor or control<br>their child's/ward's<br>use of the device<br>through the DMA<br>after school hours<br>No data will be<br>collected during use<br>of PLD after school<br>hours |

# Deciding on the Choice of After-School DMA Option

Parents/guardians may wish to consider the following questions before deciding on the choice of after-school DMA option which is best for your child's/ward's learning.

#### 1. Child's/ward's current device usage habits

How much time does my child/ward spend on their device?

How well is my child/ward able to regulate their device usage on their own?

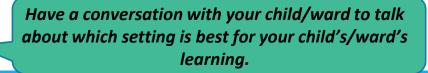
Does my child/ward get easily distracted while doing online learning?

#### 2. Parents'/Guardians' involvement

How confident and familiar am I with managing my child's/ward's cyber wellness?

Are there existing routines and open conversations on the use of the Internet at home?

Am I aware of how to prevent different types of cyber threats that my child/ward might face?



## Data Collected by the DMA

The DMA does **<u>NOT</u>** collect any of the following data:

Login IDs and passwords entered into websites or into any applications

Actions performed (e.g. posts, online comments, items added to a shopping cart, etc.) when visiting websites and using apps

Documents and photos stored in the PLDs

**PLD** location

Webcam videos and microphone recordings

#### **PROVIDING A SAFER DIGITAL ENVIRONMENT FOR LEARNING**

## Additional Resources for Parents

To support you in keeping your child/ward safe online, you may refer to these additional resources:

Parent Handbooks (I) and (II) on Learning with a Personal Learning Device (shared by the school)

Parent Kit on Cyber Wellness for Your Child (<u>https://go.gov.sg/moe-cyber-wellness</u>)

Schoolbag article 'Keeping our teens safe online' (<u>https://www.schoolbag.edu.sg/story/keeping-our-teens-safe-online</u>)

MOE Cyber Wellness Programme (<u>https://www.moe.gov.sg/programmes/cyber-wellness/</u>)

Media Literacy Council (<u>https://go.gov.sg/better-internet-sg</u>)

National Library's Learning & Information Literacy Resources (https://sure.nlb.gov.sg/)

TOUCH Community Services (<u>https://help123.sg</u>)

## Device and Funding Information

## **PLD Consideration**



Acer Chromebook R752TN

- 1. Inking Touch screen and **<u>built-in</u>** stylus
- 2. Cost Low cost ensures affordability
- 3. Durability Military standard (water and impact resistant)
- Battery life Long battery life reduces the need for charging when the students are in school
- 5. Processing speed Fast processing speed reduces waiting time during learning
- User Interface Chrome Operating System has fast processing speed, long battery life and low cost

## Seng Kang Secondary School's PLD



Acer Chromebook R752TN

Total cost with GST: \$490

| Acer | Chromebook R752TN specifications: |  |
|------|-----------------------------------|--|
|------|-----------------------------------|--|

| Processor     |   | Intel <sup>®</sup> Celeron <sup>®</sup> processor N4120 |
|---------------|---|---|
| Display       | 1366<br>× 768<br>HD<br>Resolution       | 11.6" HD 1366 x 768 resolution display<br>(Glossy)      |
| Touch Display | Touch Wacom <sup>*</sup>                | Multi-Touch Display   Garageable EMR Pen                |
| RAM & Storage | (1) (1) (1) (1) (1) (1) (1) (1) (1) (1) | 8GB Memory   64GB eMMC                                  |

## **PLD Bundle**

#### **Device Bundle includes**

- Acer R752TN
- Acer Carry Case
- Acer Wired Mouse
- Insurance and Warranty

Your child's/ward's PLD will come with the **Enhanced Device Bundle** which includes:

- 3-year warranty and 3-year insurance
- 2 repairs or 1 replacement claim

## Funding Support for Singapore Citizen (SC) Students

The cost of the device bundle can be paid using your child's/ward's Edusave account, after setting aside provision for payment of second-tier miscellaneous fees.

To ensure the affordability of devices, MOE has provided Edusave topups of \$200 in 2020 and \$200 in May 2021 (as part of the Household Support Package announced in Budget 2021), to all eligible SC students in primary and secondary schools.

This is on top of the annual \$290 credited into the Edusave account for Secondary School students and \$230 for Primary School students.

## Funding Support for Singapore Citizen (SC) Students

For SC students who are on MOE Financial Assistance Scheme or whose family's monthly income meets the following criteria:

Gross Household Income (GHI)  $\leq$  \$2,750, or

Per Capita Income (PCI) ≤ \$690

the school will subsidise 50% of device bundle cost or \$350, whichever is lower.

The remaining amount will be payable from the students' Edusave account. If there is insufficient balance in the students' Edusave account for the remaining amount, school will provide additional subsidy so that the cash out-of-pocket (OOP) is \$0.

# Funding Scenario: Student A (SC)



11.6" Acer Chromebook \$490

| <b>Student A (SC on MOE FAS)</b><br>GHI ≤ \$2,750 or PCI ≤ \$690                              |  |  |
|---|--|--|
| Device Bundle<br>Cost   | \$490  |  |
| Student Subsidy   | \$245 (rounded up to nearest 10 cents)           |  |
| Available Edusave<br>Balance<br>(After setting aside for 2 <sup>nd</sup> -<br>tier misc fees) | If balance = \$200.00<br>Amount deducted = \$200 |  |
| Additional<br>Subsidy   | \$45   |  |
| Cash Out-of-<br>pocket  | \$0.00   |  |

## Funding Support for Singapore Citizen (SC) Students

For SC students whose family's monthly income is:

\$2,750 < Gross Household Income (GHI) ≤ \$4,000, or

\$690 < Per Capita Income (PCI) ≤ \$1,000

the school will subsidise 30% of device bundle cost or \$200, whichever is lower.

The remaining amount will be payable from the students' Edusave account. If there is insufficient balance in the students' Edusave account for the remaining amount, school will provide additional subsidy so that the cash out-of-pocket (OOP) is not more than \$50.

# Funding Scenario: Student B (SC)



11.6" Acer Chromebook \$490

| Student B (Non MOE-FAS SC from lower income family)<br>$$2,750 < GHI \le $4,000 \text{ or } $690 < PCI \le $1,000$ |  |  |
|--|--|--|
| Device Bundle<br>Cost  | \$490  |  |
| Student Subsidy  | \$147 (rounded up to nearest 10 cents)           |  |
| Available Edusave<br>Balance<br>(After setting aside for 2 <sup>nd</sup> -<br>tier misc fees)                      | If balance = \$200.00<br>Amount deducted = \$200 |  |
| Additional<br>Subsidy  | \$93   |  |
| Cash Out-of-<br>pocket   | \$50.00  |  |

## Funding Support for Singapore Citizen (SC) Students

SC students whose family's monthly Gross Household Income (GHI) > \$4,000 or monthly Per Capita Income (PCI) > \$1,000, no subsidy will be provided. Parents/Guardians can use their child's/ward's Edusave or cash to defray the device bundle cost.

# Funding Scenario: Student C (SC)



11.6" Acer Chromebook \$490

| Student C (Not Eligible for Subsidy)<br>GHI > \$4,000 or PCI > \$1,000                        |  |  |
|---|--|--|
| Device Bundle<br>Cost   | \$490*   |  |
| Available Edusave<br>Balance<br>(After setting aside for 2 <sup>nd</sup> -<br>tier misc fees) | If balance = \$200.00<br>Amount deducted = \$200 |  |
| Cash Out-of-<br>pocket  | \$290*   |  |

## What's Next?

## For Singapore Citizens (SC) Students

| Time Frame  | Activity  |
|-------------|---|
| 21 Jan 2022 | Submit Letter to Parents for Procurement which includes<br>the following annexes:<br>• Intent to purchase<br>• Use of Edusave<br><u>https://go.gov.sg/pdlpadmin</u> |
| April 2022  | Collection of devices by students   |

## For Permanent Residents / International Students

| Time Frame     | Activity  |
|----------------|---|
| 21 Jan 2022    | Submit Letter to Parents for Procurement which includes<br>the following annex:<br>• Intent to purchase<br><u>https://go.gov.sg/pdlpadmin</u> |
| By 31 Mar 2022 | Parent/Guardian to make payment via Giro/SAM Kiosks.  |
| April 2022     | Collection of devices by students   |

## Letter to Parents for Procurement



<u>Parents with Singpass</u> can access the Letter to Parents for Procurement to indicate your consent via the following link:

https://go.gov.sg/pdlpadmin

\* Parents/Guardians without Singpass can request for the hardcopy letter via your child's/ward's form teacher.

## **Collection of Devices**

Your child/ward will be collecting his/her device in school from Term 2 2022

If you would like to verify the condition of the device during collection with your child/ward:

You may arrange to collect the device **at the contractor's service / collection centre\*** or appoint an adult proxy to do so.

Your child/ward would need to bring the device to school and arrange for the school's IT department to install the DMA.

Please approach the school for further advice or clarification if you would like to make this arrangement.

<sup>\*</sup> Parents/Guardians (or adult proxy) will <u>not</u> be able to collect the PLD from the school.

## Important Contacts / Helplines

| To access / find out more about | Contact / Helpline              |
|---------------------------------|---------------------------------|
| This deck of slides             | https://sengkangsec.moe.edu.sg/ |
| Edusave balance                 | 6260 0777                       |
| Financial assistance            | 6388 7258                       |
| PLD related questions           | Low_young_kwang@schools.gov.sg  |

## Q&A

- If you have any questions, you may type them in the Q&A box.
- You can also vote for someone else's question in the Q&A box if you are also interested in the answer to that question.
- If you prefer to unmute yourself to ask questions, please raise your hand in Zoom and we will facilitate your un-muting.
- Should you have unanswered questions, you can also email the school at skss@moe.edu.sg.



