Annex A: One-Time Onboarding

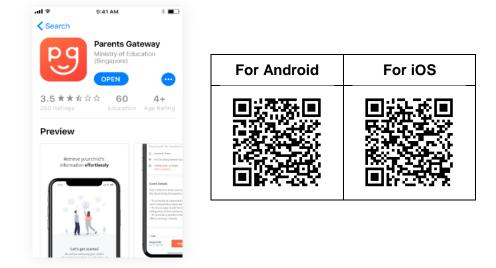
Step 1 – SingPass Registration and 2FA Setup

SingPass 2-Step Verification (2FA) is required for on boarding. If you have not registered for a SingPass or have not set up the 2FA, please visit the SingPass website (<u>https://www.singpass.gov.sg</u>), or scan the QR codes below to do so. Should you require further assistance, please contact the SingPass Helpdesk at 6643-0555.

SingPass Registration	2FA Activation

Step 2 – Download Parents Gateway Mobile App

- a. Open the Apple App Store or Google Play Store app on your mobile phone.
- b. Search for the 'Parents Gateway' mobile app, or scan the QR code below.



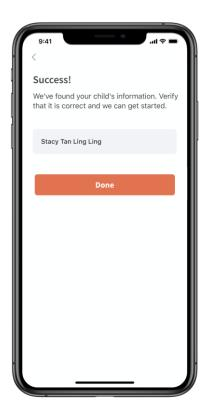
- c. Download and install the app on your phone.
- d. Enable 'Allow Notifications' to receive push notifications.

Note: Supported OS Versions - Android 5.0 or later & iOS 9.1 or later

1. Tap on "Log in with SingPass"



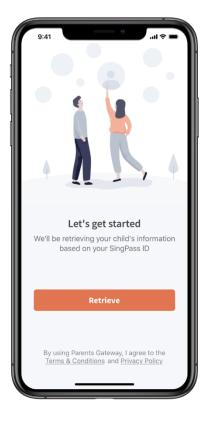
4. Tap on "Done" to complete on boarding



 Log in with your SingPass (and 2FA)



 Tap on "Retrieve" to retrieve your child(ren)'s information



5. You should see your child(ren)'s initial(s) and announcements and/or consent forms posted by the school(s) (if any)



